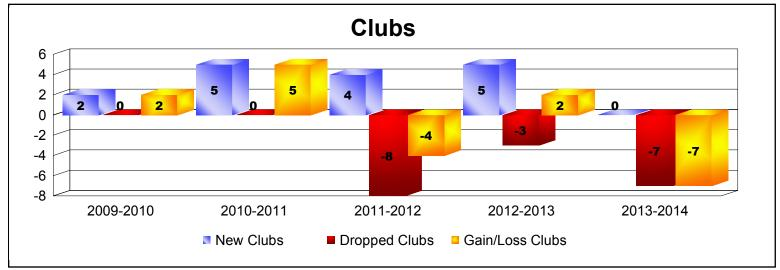
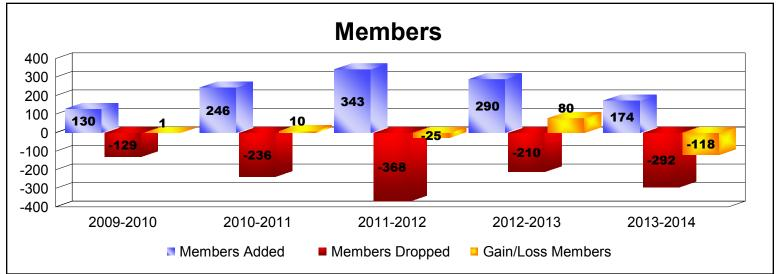
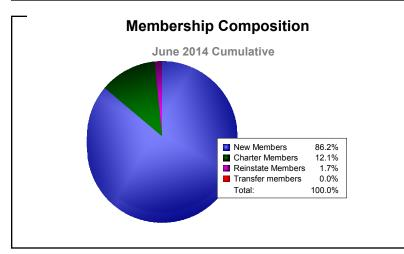
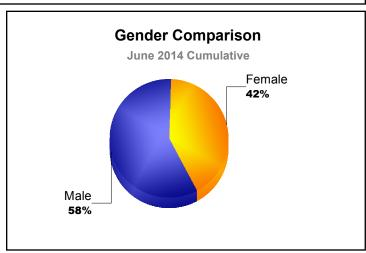
District LA 4 As of June 2014 Cumulative

Year	New Clubs	Dropped Clubs	Gain/ Loss Clubs	New Members	Charter Members	Reinstate Members	Transfer Members	Total Member Added	Total Members Dropped	Gain/ Loss Members
2009-2010	2	0	2	86	41	0	3	130	-129	1
2010-2011	5	0	5	60	114	71	1	246	-236	10
2011-2012	4	-8	-4	149	107	82	5	343	-368	-25
2012-2013	5	-3	2	115	148	26	1	290	-210	80
2013-2014	0	-7	-7	150	21	3	0	174	-292	-118
Average	3	-4	0	112	86	36	2	237	-247	-10









MBR0065 Page 1 of 1 9/2/2014 12:29:11PM